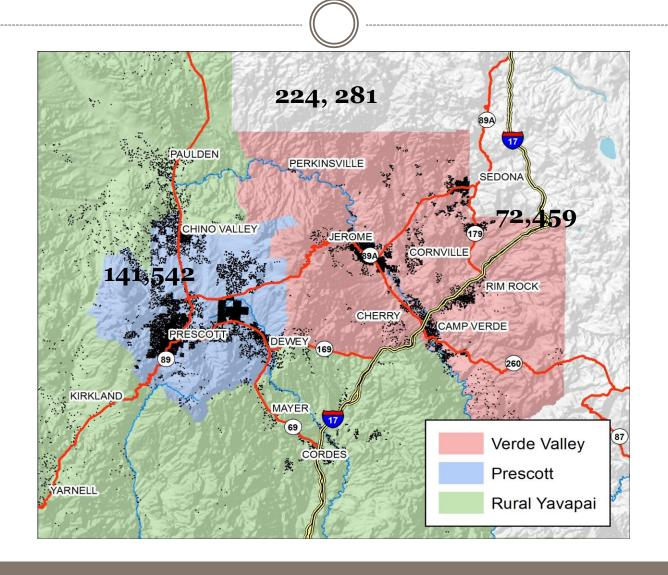
## Yavapai College 2016-2017 Environmental Scan

Prepared for the Yavapai College District Governing Board, September 12, 2016

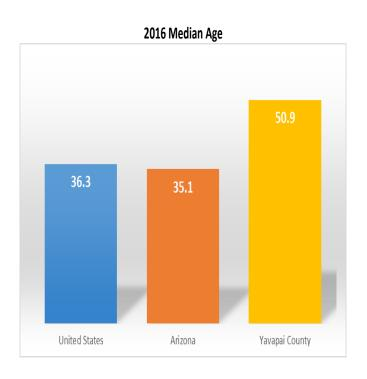
by
Tom Hughes
Institutional Effectiveness and Research

Alexandria Wright
Regional Economic Development Center

# Yavapai County Population

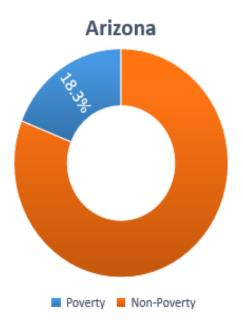


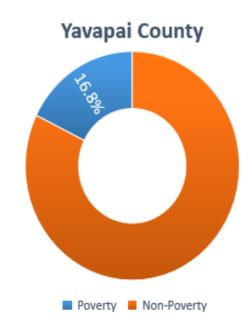
## **County Population Trends**



- Slow growth
- Rapidly aging population
- Shrinking workforce age population
- Stagnant traditional college age population
- Decreasing younger population

# Poverty





#### Free & Reduced Lunch

		Total Enrolled as of Last Day	Published		County	County Area	County
SiteName	County Area	in October	F/R %	F/R#	Area F/R#		Area %
Bagdad Middle / Senior High School	Balance of County	234	44%	103			
Mayer High School	Balance of County	206	84%	173			
Seligman High School*	Balance of County	145	69%	100	376	585	64%
Camp Verde High School	East County	419	52%	218			
Mingus Union High School	East County	1203	43%	517			
Sedona Red Rock High School	East County	503	33%	166	901	2125	42%
Chino Valley High School	West County	754	52%	392			
Bradshaw Mountain High School	West County	1606	52%	835			
Prescott High School	West County	1593	26%	414	1641	3953	42%
		6663	44%	2919			

# Competition







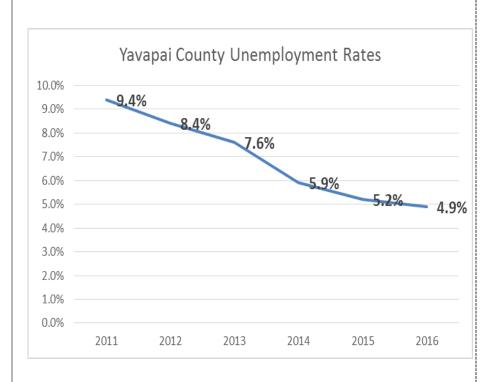




#### Economic

#### **Recession Recovery**

#### **Threats & Opportunities**

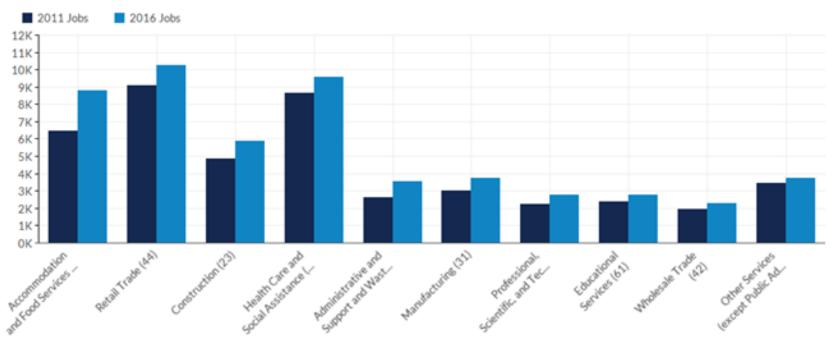


- Declining State support of higher education
- 6 in 10 jobs will require some postsecondary training
- 42 million job—college, but less than a BA

#### Labor Force

#### **Fastest Growing Industries in Yavapai County Over 5 Years**

All sectors listed in this table have grown between 350 and 2,300 jobs in the past five years.



Source: Arizona Department of Administration Employment and Populations Statistics Division, QCEW, and U.S. BEA and U.S. BLS.

# Technology



#### Challenges





# Colleges and universities are prime cyber attack targets

Bricker & Eckler, LLP May 2016

- Financial Data
- Open Communication and Collaborative

#### Education



#### **Underprepared Students**

50

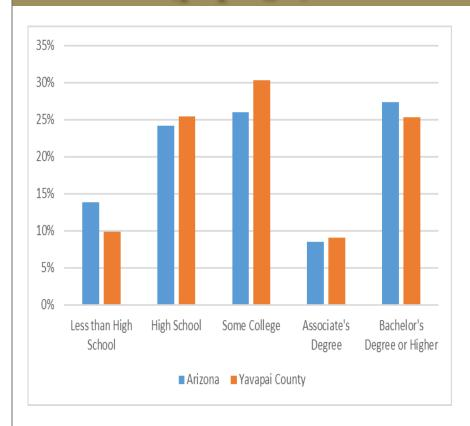


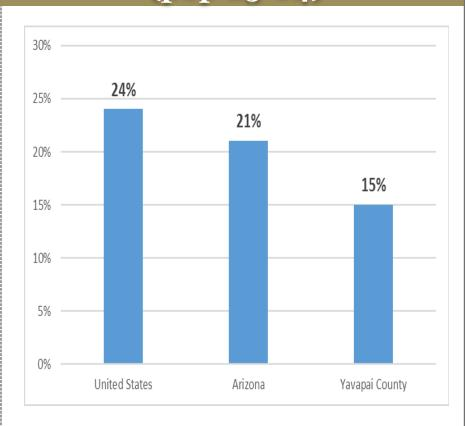


# Education and Degree Attainment

# Educational Attainment (pop 25+)

# BA Attainment (pop 25-64)





## YC Locations & Community Resources

Campus Site

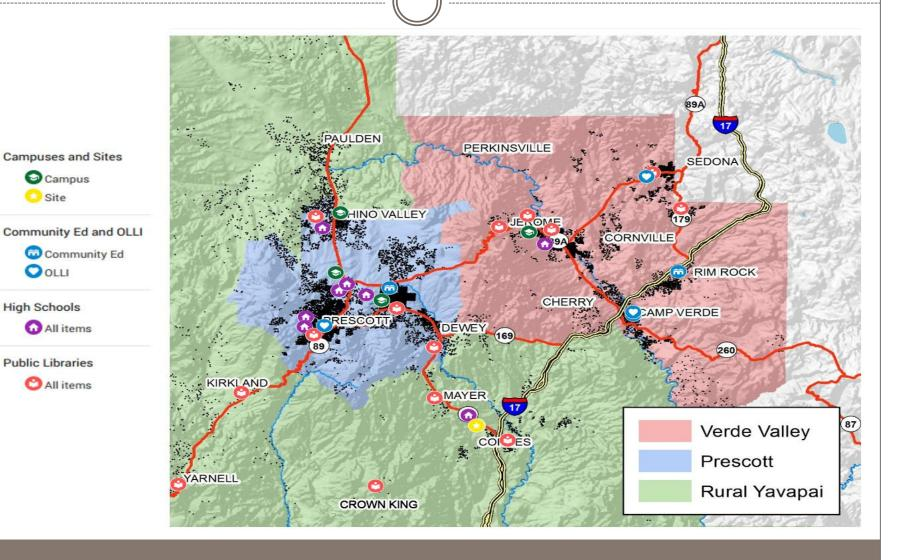
OLLI

**High Schools** 

**Public Libraries** 

All items

All items



# Questions?

