YAVAPAI COLLEGE DISTRICT GOVERNING BOARD

Community Survey Final Report

Summer 2017

The Office of Finance & Administrative Services The Office of Institutional Effectiveness & Research

Table of Contents

Introduction	3
Executive Summary	5
Findings	6
Ends (Goals)	6
Participation in YC Services	9
Satisfaction with Yavapai College Events and Activities	11
"YC makes Yavapai County a better place to learn, to work, and to live"	12
Result Comparison: 2014 to 2017	13
Observations and Recommendations	15
Recommended Actions	16
Appendices	17
Geographic Region Definitions	17
Results	18
Survey Comments Themes	23
Methodology and Statitical Analysis	26
Survey Instrument	28

District Governing Board

Community Survey Final Report

INTRODUCTION

At the April 2017 District Governing Board (DGB) meeting, the DGB directed college staff to conduct a district-wide survey to seek community feedback. The objective of the survey was to allow all county residents to provide their perception of, involvement in, and satisfaction with Yayapai

Ownership Linkage connects the Board to residents of Yavapai County and those who are affected by the College.

College and compare the results to the 2014 survey that presented the same questions. Specifically, the approved survey instrument had three major sections:

- 1. Assess community agreement with the Ends (Goals) established for Yavapai college by the $\overline{\rm DGB}$
- 2. Measure the community participation rate in, and satisfaction with, a variety of services provided by Yavapai College
- 3. Gauge the overall value provided by Yavapai College to its Yavapai County service district

The survey questions developed were a collaborative effort between the Office of Institutional Effectiveness and Research and Hanover Research, a for-profit research firm with a higher education practice. In December 2013, the DGB approved the survey instrument.

The survey used a self-selected sample to give all adult county residents the opportunity to share their feedback with the Board. Because the sample is based on those who self-selected to participate rather than a random sample, no estimates of sampling error can be calculated. The data have been weighted to reflect the demographic composition of the county.

The survey was conducted in July and August of 2017. Survey participation was promoted throughout the district via social media, radio, Pandora, print and electronic newspaper ads, as well as the Yavapai College website. In addition, every household (100,000) in Yavapai County received a postcard asking for their input by participating in the survey. Nearly 1,200 county residents replied to the survey.

Demographic information was collected including geographic region (see Appendix A for definitions), age, gender, and residency longevity. Survey results are presented accordingly in Appendix B. Participants were also offered the opportunity to provide input on what Yavapai College could do to improve its services. These results are presented in Appendix C.

The survey responses were not representative of the county's population as measured by geographic region, age, and gender. To correct this bias and to allow for valid generalizations beyond the sample, a statistical weight was applied to the data. The weighting methodology is provided in Appendix D.

EXECUTIVE SUMMARY

Ends (Goals)

This time as in 2014, there is strong support throughout the district for the three Ends: Education (Job Seekers, Transfer Students, and Lifelong Learners), Economic Development, and Cultural Enrichment. This holds true by region, gender, age, and residency longevity. Though all three are strongly supported, residents are in strongest agreement with our Education End.

Participation in YC Services

Community participation rates at Yavapai College events and activities are consistently in the top quartile of community colleges across the country according to the National Community College Benchmark Study.

In this study, we asked participants about their family's participation in 19 different YC services over the past three years. Regarding gender, men tend to participate in fewer services than women do. Concerning residency, newcomers participated in fewer events than residents who have lived in Yavapai County for six years or longer. Finally, residents of the East Region participated in fewer events than residents of the West Region, which was consistent with the 2014 findings.

Satisfaction with Yavapai College Events and Activities

There is high satisfaction throughout the district with events and activities in which participants have participated. In general, this holds true by region, age, gender, and residence longevity.

Though still satisfied, district residents rate Economic Development activities lowest compared to other YC events/activities in which they have participated.

"YC makes Yavapai County a better place to learn, to work, and to live"

When viewing the data sorted by age, gender and residence longevity, residents are in strong agreement with the above statement. Though still in agreement, the East county region is less in agreement with the above statement than the West region, which was also true in the 2014 study.

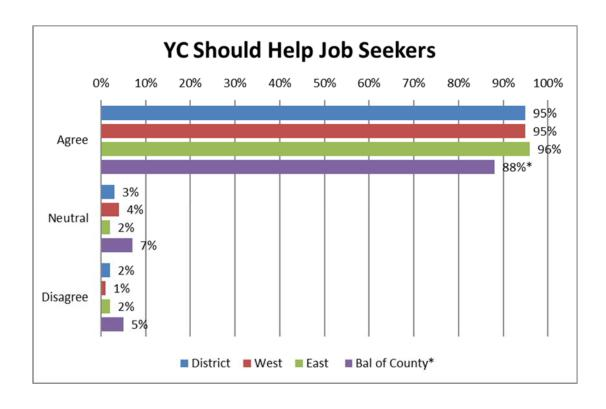
FINDINGS

Ends (Goals)

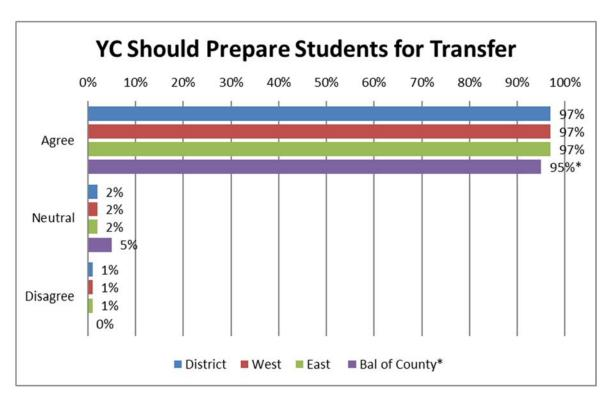
There is strong support throughout the district for the three Ends: Education (Job Seekers, Transfer Students, and Lifelong Learners), Economic Development, and Cultural Enrichment. This holds true by region, gender, age, and residence longevity. Though all three are strongly supported, residents are in strongest agreement with our Education End.

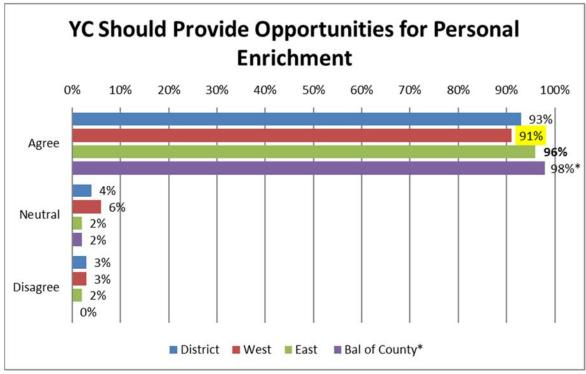
The following charts illustrate agreement level as a percentage of community responses. Note that Agree = (Agree and Somewhat Agree) and Disagree = (Disagree and Somewhat Disagree).

Highlighted scores are statistically different (p < .05) from other bolded scores in the chart.



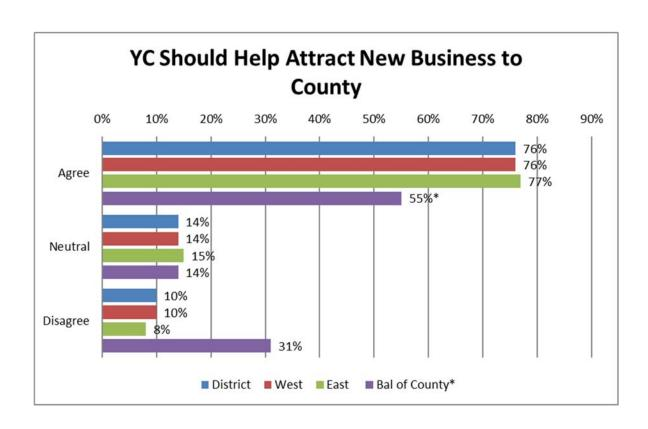
^{*}Where the unweighted sample was less than 30 survey respondents, statistical comparisons cannot be calculated, and inferences should be made with extreme caution.

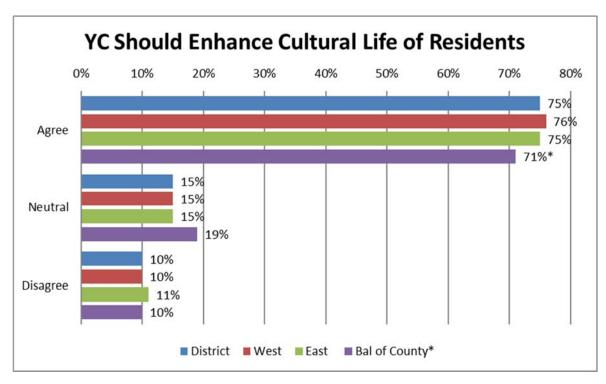




The strength of difference between East and West is weak as reflected in the small effect size (d=.17). Therefore, while West and East are statistically different, there is no meaningful or practical difference.

^{*}Where the unweighted sample was less than 30 survey respondents, statistical comparisons cannot be calculated, and inferences should be made with extreme caution.





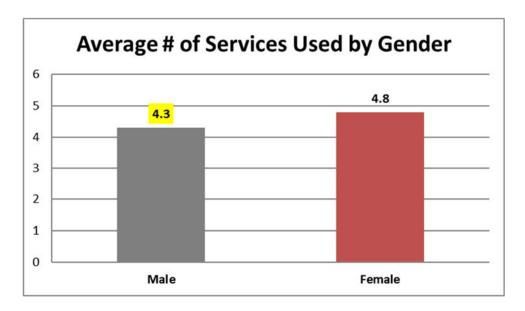
^{*}Where the unweighted sample was less than 30 survey respondents, statistical comparisons cannot be calculated, and inferences should be made with extreme caution.

Participation in YC Services

Community participation rates at Yavapai College events and activities are consistently in the top quartile of community colleges across the country according to the National Community College Benchmark Study.

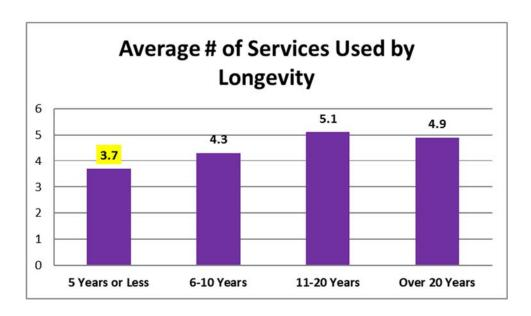
In this study, we asked participants about their family's participation in 19 different YC services over the past three years. Regarding gender, men tend to participate in fewer services than women do. Concerning residency, newcomers participated in fewer events than residents who have lived in Yavapai County for six years or longer. Finally, residents of the East region participated in fewer events than residents of the West region or Balance of county.

Highlighted scores are statistically different (p < .05) from other bolded scores in the chart.

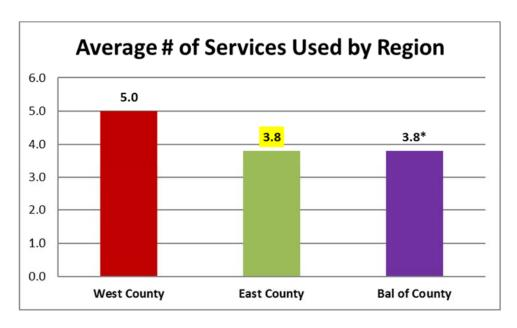


While statistically different, the small gap is services used between men and women is not meaningfully different as evidenced by the small effect size (d=.17).

^{*}Where the unweighted sample was less than 30 survey respondents, statistical comparisons cannot be calculated, and inferences should be made with extreme caution.



The strength of the relationship between residence longevity and services used is medium (d=.52).



While statistically different, the strength of the relationship in services used between East and West residents is small (d=.41).

^{*}Where the unweighted sample was less than 30 survey respondents, statistical comparisons cannot be calculated, and inferences should be made with extreme caution.

Satisfaction with Yavapai College Events and Activities

There is high satisfaction throughout the district with events and activities in which residents have participated. In general, this holds true by region, age, gender, and residence longevity.

Though still satisfied, district residents are less satisfied with Economic Development activities compared to other YC events/ activities in which they have participated.

Highlighted scores are statistically different (p < .05) from other bolded scores in the table.

YC Events	% Participants			Satis	faction	- Mean	Score	
	District	West	East	Bal of County*	District	West	East	Bal of County*
FEC*	2.7%	3.1%	2.3%		4.4	4.2	4.7	
Dual Enrollment	17.9%	17.5%	18.9%	15.4%	4.4	4.4	4.5	4.5
GED*	6.3%	5.8%	6.1%	16.7%	4.3	4.4	3.9	5.0
Credit Class	54.2%	57.7%	46.4%	59.5%	4.5	4.5	4.3	4.2
Non-credit	23.2%	23.4%	23.6%	16.7%	4.5	4.5	4.3	4.7
Econ Dev Mtg.*	16.2%	10.2%	27.9%	12.5%	3.9	4.5	3.4	4.0
SBDC	7.2%	7.1%	7.8%	4.8%	4.2	4.4	4.0	3.0
Library	63.0%	65.7%	57.0%	66.7%	4.6	4.7	4.4	4.3
Computer Lab	31.8%	34.5%	25.8%	38.1%	4.5	4.6	4.5	3.8
Art Gallery	45.6%	51.7%	35.6%	22.0%	4.6	4.6	4.6	4.8
Sports*	13.9%	19.1%	4.6%	2.4%	4.5	4.6	3.7	2.0
Rec	26.5%	32.0%	17.1%	11.9%	4.6	4.7	4.5	3.8
Facilities Mtg.	45.8%	45.3%	47.0%	45.2%	4.6	4.7	4.4	4.1
Sculpture Garden	36.3%	49.4%	10.2%	28.6%	4.7	4.8	4.5	4.2
PAC	58.7%	72.6%	32.2%	40.5%	4.7	4.7	4.5	5.0
Verde Pavillion	14.9%	6.6%	33.2%	4.8%	4.5	4.7	4.5	5.0
Kids Activity	7.2%	6.2%	9.9%		4.5	4.5	4.5	
Art ala Cart*	6.6%	8.2%	3.8%	2.4%	4.7	4.7	4.5	5.0
Edventures*	3.5%	5.1%	0.6%		4.5	4.4	5.0	

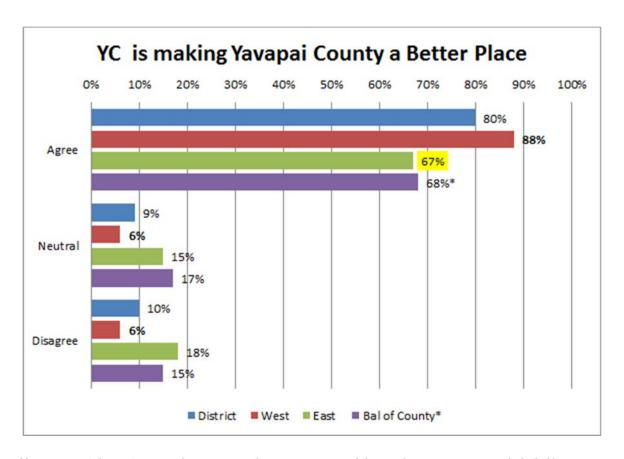
For all activities with significant differences the effect sizes were small indicating that the statistical differences were not practically or meaningfully different (library d=.34, meeting facilities d=.45, and PAC d=.26).

^{*}Where the unweighted sample was less than 30 survey respondents, statistical comparisons cannot be calculated, and inferences should be made with extreme caution.

"YC makes Yavapai County a better place to learn, to work, and to live"

When viewing the data sorted by Age, Gender and Residency Longevity, residents are in strong agreement with the above statement. Though still in agreement, the East County Region is less in agreement with the above statement than the West Region or Balance of County.

Highlighted scores are statistically different (p < .05) from other bolded scores in the chart.



The effect size (d=.63) signifies not only a statistical but also a meaningful difference in satisfaction levels between East and West residents.

^{*}Where the unweighted sample was less than 30 survey respondents, statistical comparisons cannot be calculated, and inferences should be made with extreme caution.

Result Comparison: 2014 to 2017

In 2017, as in 2014, there is strong support throughout the district for the three Ends: This holds true by region, gender, age, and residency longevity. Two areas were statistically, but not meaningfully different between the two survey periods. Support for cultural enrichment by West residents is still high at 91%; however, it was slightly higher in 2014 at 94%. Second, the average number of services used by residents living in the county 6 to 10 years declined from 4.9 three years ago to 4.3 in 2017, nonetheless, this not considered a practical or meaningful difference (d=.21).

Highlighted scores are statistically different (p < .05) from the 2014 scores in the table.

DGB Survey 2017 vs 2014

	2014	2017
	% Agree	% Agree
YC Should Help Job Seekers		
District	96%	95%
West	95%	95%
East	98%	96%
Balance of County*	100%	88%
YC Should Prepare Students for Transfer		
District	97%	97%
West	96%	97%
East	98%	97%
Balance of County*	100%	95%
YC Should Provide Opportunities for Personal Enrichment		
District	95%	93%
West	94%	91%
East	96%	96%
Balance of County*	92%	98%

^{*}Where the unweighted sample was less than 30 survey respondents, statistical comparisons cannot be calculated, and inferences should be made with extreme caution.

DGB Survey 2017 vs 2014

/C Should Help Attract New Business to County District West East Balance of County* /C Should Enhance Cultural Life of Residents District West East Balance of County* Average # of Services Used by Gender Male Female Average # of Services Used by Longevity Services or Less S-10 Years 11-20 Years Diver 20 years Average # of Services Used by Region West County East County Balance of County* /C is making Yavapai County a Better Place District West)14	2017
District West East Balance of County* C Should Enhance Cultural Life of Residents District West East Balance of County* Average # of Services Used by Gender Wale Female Average # of Services Used by Longevity Di Years or Less E-10 Years Diver 20 years Average # of Services Used by Region West County East County Balance of County* C is making Yavapai County a Better Place District	gree	% Agree
West Gast Balance of County* CC Should Enhance Cultural Life of Residents District West Gast Balance of County* Average # of Services Used by Gender Wale Gemale Average # of Services Used by Longevity Givears or Less G-10 Years Diver 20 years Average # of Services Used by Region West County Gast County Balance of County* CC is making Yavapai County a Better Place District		
Cast Balance of County* Cashould Enhance Cultural Life of Residents District West East Balance of County* Average # of Services Used by Gender Wale Emale Average # of Services Used by Longevity Services Used by Longevity Services Used by Longevity Services Used by Longevity Services Used by Region Average # of Services Used by Region West County East County Balance of County* Cast County Balance of County Balance of County Abelian County Balance County Balance Of County Better Place District	75%	76%
Balance of County* CC Should Enhance Cultural Life of Residents District West East Balance of County* Average # of Services Used by Gender Male Eemale Average # of Services Used by Longevity Dispersor Less E-10 Years District Average # of Services Used by Region West County East County Balance of County*	74%	76%
C Should Enhance Cultural Life of Residents District West East Balance of County* Average # of Services Used by Gender Wale Female Average # of Services Used by Longevity Services Used by Longevity Services Used by Longevity Services Used by Region Average # of County Balance of County County Balance of County County Balance Of County Better Place District	79%	77%
District West East Balance of County* Average # of Services Used by Gender Wale Female Average # of Services Used by Longevity Services Used by Region Average # of Services Used by Region Average # of Services Used by Region Average # of County Selance of County Selance of County Selance Of County a Better Place District	84%	55%
District West East Balance of County* Average # of Services Used by Gender Wale Female Average # of Services Used by Longevity Services Used by Region Average # of Services Used by Region Average # of Services Used by Region Average # of County Selance of County Selance of County Selance Of County a Better Place District		
Average # of Services Used by Gender Male Female Average # of Services Used by Longevity Services Used by Region Average # of County Sealance of County Sealance of County Average # Of County a Better Place District		
Average # of Services Used by Gender Male Female Average # of Services Used by Longevity Services Used by Region Average # of Services Used by Region Average # of Services Used by Region Average # of County	76%	75%
Average # of Services Used by Gender Wale Female Average # of Services Used by Longevity S Years or Less S-10 Years L1-20 Years Over 20 years Average # of Services Used by Region West County East County Salance of County* CC is making Yavapai County a Better Place District	76%	76%
Average # of Services Used by Gender Male Female Average # of Services Used by Longevity Services Over Services Average # of Services Used by Longevity Average # of Services Used by Region Average # of Services Used by Region Average # of County East County Balance of County* Average # Of County a Better Place District	78%	75%
Average # of Services Used by Longevity Services Used by Longevity Services Over 20 years Average # of Services Used by Region Average # of Services Used by Region Average # of County Sealance of County Sealance of County Of Cis making Yavapai County a Better Place District	60%	71%
Average # of Services Used by Longevity Services Used by Longevity Services Over 20 years Average # of Services Used by Region Average # of Services Used by Region Average # of County Sealance of County Sealance of County Of Cis making Yavapai County a Better Place District		
Average # of Services Used by Longevity Services Over 20 years Average # of Services Used by Region Average # of Services Used by Region Average # of County Salance of County Co		
Average # of Services Used by Longevity S Years or Less S-10 Years L1-20 Years Over 20 years Average # of Services Used by Region West County Salance of County* YC is making Yavapai County a Better Place District	4.4	_
S Years or Less 5-10 Years L1-20 Years Over 20 years Average # of Services Used by Region West County East County Salance of County* CC is making Yavapai County a Better Place District	4.9	4.8
S Years or Less 5-10 Years L1-20 Years Over 20 years Average # of Services Used by Region West County East County Salance of County* CC is making Yavapai County a Better Place District		
6-10 Years 11-20 Years Over 20 years Average # of Services Used by Region West County East County Salance of County* (C is making Yavapai County a Better Place District	2.7	2.7
Average # of Services Used by Region West County East County Balance of County* CC is making Yavapai County a Better Place District	3.7	3.7
Average # of Services Used by Region West County East County Balance of County* (C is making Yavapai County a Better Place District	4.9	
Average # of Services Used by Region West County Balance of County* CC is making Yavapai County a Better Place District	4.9	5.1
West County East County Balance of County* (C is making Yavapai County a Better Place District	5.1	4.9
West County East County Balance of County* (C is making Yavapai County a Better Place District		
Fast County Balance of County* (C is making Yavapai County a Better Place District	5.1	5.0
Salance of County* (C is making Yavapai County a Better Place District	3.7	
/C is making Yavapai County a Better Place District	4.7	3.8
District	4.7	3.0
District		
	82%	80%
	88%	88%
East	69%	67%
Balance of County*	92%	68%

^{*}Where the unweighted sample was less than 30 survey respondents, statistical comparisons cannot be calculated, and inferences should be made with extreme caution.

OBSERVATIONS AND RECOMMENDATIONS

Board Ends (Goals)

There is strong support for the Governing Board's Ends (goals). Perhaps not surprisingly, Residents were most attuned to the Educational component of the Yavapai College Ends. This remains true regardless of region, gender, age group, or residence longevity.

Participation and Satisfaction with YC Services

Community participation in YC services is high compared to peer institutions. Having said that, East county residents participated in statistically fewer services than West county residents did.

With few exceptions, constituents reported high satisfaction with the services they or their families have used. In general, East county residents were as satisfied with YC services as their West County counterparts were.

"YC makes Yavapai County a better place to learn, to work, and to live"

When viewing the findings by age, gender and residency longevity, residents are in strong agreement that Yavapai College makes the Yavapai County a better place. Residents in the East county, while still in agreement, are statistically and meaningfully less satisfied with the YC than residents in the West county.

The summative score from East county residents appears inconsistent given that the same respondents voiced strong support of the Ends and high satisfaction with Yavapai College services. Further inquiry into the data revealed no significant differences between the major East county communities in regard to their responses regarding "YC makes Yavapai County a better place."

Recommended Actions

Based on the survey findings and respondent's comments on what YC can do to improve; the following actions by administration are recommended.

- 1. Look at scheduling more on-campus courses, especially evening classes in both the East and West county.
- 2. Continue to investigate sustainable Career and Technical Education (CTE) programs in the East county.
- 3. Research and expand community event opportunities that align with the East county market and demographics.
- 4. Expand visibility, outreach and community involvement activities, both on and off campus throughout the district.
- 5. Study the feasibility of offering discounted pricing on courses and activities to retired residents (65+).
- 6. Explore the college taking on an expanded role in regional economic development and linking together business recruitment and education for increased well paying, living wage jobs for the county.

APPENDICES

Appendix A - Geographic Region Definitions

The regions are categorized by zip code and defined as:

West County	East County	Balance of County
86301 Prescott 86302 Prescott 86303 Prescott 86304 Prescott 86305 Prescott 86312 Prescott Valley	86322 Camp Verde 86324 Clarkdale 86325 Cornville 86326 Cottonwood 86331 Jerome 86335 Rimrock	85324 Black Canyon City, Rock Springs 85332 Congress 85362 Yarnell 85390 Wickenburg 86320 Ash Fork
86313 Prescott 86314 Prescott Valley 86315 Prescott Valley	86336 Sedona 86340 Sedona 86341 Sedona	86321 Bagdad 86332 Kirkland 86337 Seligman
86323 Chino Valley 86327 Dewey 86329 Humboldt 86333 Mayer	86342 Lake Montezuma 86351 Sedona	86338 Skull Valley 86343 Crown King
86334 Paulden		

Appendix B - Results

Community Responses by Region

Highlighted scores for a question are statistically different (p <.05) from the other bolded scores in the same row.

Agreement/Satisfaction Scale: 1 (disagree) 3 (neutral) 5(agree) Board Ends Questions

	1	Agreement - Mean Score				
Board Ends	District West East Bal of County					
YC should help job seekers	4.8	4.8	4.8	4.6		
YC should prepare students for transfer	4.8	4.8	4.9	4.5		
YC should provide personal enrichment opportunities	4.7	4.7	4.8	4.9		
YC should help to attract new businesses to County	4.1	4.1	4.2	3.4		
YC should enhance residents' cultural life	4.1	4.1	4.0	3.9		

Community Participation in YC Events Questions

YC Events		% Participants			Satis	faction	- Mean	Score
	District	West	East	Bal of County*	District	West	East	Bal of County*
FEC*	2.7%	3.1%	2.3%		4.4	4.2	4.7	
Dual Enrollment	17.9%	17.5%	18.9%	15.4%	4.4	4.4	4.5	4.5
GED*	6.3%	5.8%	6.1%	16.7%	4.3	4.4	3.9	5.0
Credit Class	54.2%	57.7%	46.4%	59.5%	4.5	4.5	4.3	4.2
Non-credit	23.2%	23.4%	23.6%	16.7%	4.5	4.5	4.3	4.7
Econ Dev Mtg.*	16.2%	10.2%	27.9%	12.5%	3.9	4.5	3.4	4.0
SBDC	7.2%	7.1%	7.8%	4.8%	4.2	4.4	4.0	3.0
Library	63.0%	65.7%	57.0%	66.7%	4.6	4.7	4.4	4.3
Computer Lab	31.8%	34.5%	25.8%	38.1%	4.5	4.6	4.5	3.8
Art Gallery	45.6%	51.7%	35.6%	22.0%	4.6	4.6	4.6	4.8
Sports*	13.9%	19.1%	4.6%	2.4%	4.5	4.6	3.7	2.0
Rec	26.5%	32.0%	17.1%	11.9%	4.6	4.7	4.5	3.8
Facilities Mtg.	45.8%	45.3%	47.0%	45.2%	4.6	4.7	4.4	4.1
Sculpture Garden	36.3%	49.4%	10.2%	28.6%	4.7	4.8	4.5	4.2
PAC	58.7%	72.6%	32.2%	40.5%	4.7	4.7	4.5	5.0
Verde Pavillion	14.9%	6.6%	33.2%	4.8%	4.5	4.7	4.5	5.0
Kids Activity	7.2%	6.2%	9.9%		4.5	4.5	4.5	
Art ala Cart*	6.6%	8.2%	3.8%	2.4%	4.7	4.7	4.5	5.0
Edventures*	3.5%	5.1%	0.6%		4.5	4.4	5.0	

^{*}Where the unweighted sample was less than 30 survey respondents, statistical comparisons cannot be calculated, and inferences should be made with extreme caution.

Overall Agreement Question

	Agreement - Mean Score				
Overall Satisfaction	District	West	East	Bal of County*	
YC makes Yavapai County a better place to learn, to work, and to live	4.2	4.5	3.8	3.9	

^{*}Where the unweighted sample was less than 30 survey respondents, statistical comparisons cannot be calculated, and inferences should be made with extreme caution.

Community Survey Responses by Gender

Highlighted scores for a question are statistically lower (p <.05) from the other bolded scores in the same row.

 $Agreement/Satisfaction \ Scale: \ 1 \ (disagree) \quad 3 \ (neutral) \quad 5 (agree) \\ Board \ Ends \ Questions$

	Agreement - Mean Score			
Board Ends	District Male Female			
YC should help job seekers	4.8	4.8	4.8	
YC should prepare students for transfer	4.8	4.8	4.9	
YC should provide personal enrichment opportunities	4.7	4.6	4.8	
YC should help to attract new businesses to County	4.1	4.1	4.1	
YC should enhance residents' cultural life	4.1	3.9	4.2	

Community Participation in YC Events Questions

YC Activities by Gender	# Partic	ipants	Satisfaction	- Mean Score
	Male	Female	Male	Female
FEC*	2.7%	2.7%	4.3	4.4
Dual Enrollment	19.4%	16.4%	4.4	4.5
GED	7.3%	5.2%	4.2	4.4
Credit Class	53.7%	54.7%	4.3	4.6
Non-credit	20.1%	26.2%	4.4	4.5
Econ Dev Mtg.*	22.2%	11.8%	4.3	3.3
SBDC	6.2%	8.2%	4.1	4.3
Library	62.8%	63.2%	4.4	4.7
Computer Lab	31.9%	31.8%	4.4	4.6
Art Gallery	40.2%	50.6%	4.4	4.7
Sports	15.3%	12.6%	4.4	4.6
Rec	22.4%	30.2%	4.6	4.6
Facilities Mtg.	46.8%	45.0%	4.5	4.7
Sculpture Garden	32.6%	39.6%	4.6	4.8
PAC	54.8%	62.2%	4.6	4.7
Verde Pavillion	11.8%	17.5%	4.5	4.6
Kids Activity	5.7%	8.5%	4.7	4.4
Art ala Cart*	4.2%	8.8%	4.6	4.7
Edventures*	3.4%	3.5%	4.4	4.5

Overall Agreement Question

	Agreement - Mean Score			
Overall Satisfaction	District	Male	Female	
YC makes Yavapai County a better place to learn, to work, and to live	4.2	4.1	4.3	

^{*}Where the unweighted sample was less than 30 survey respondents, statistical comparisons cannot be calculated, and inferences should be made with extreme caution.

Community Survey Responses by Age Group

Highlighted scores for a question are statistically lower (p <.05) from the other bolded scores in the same row.

Agreement/Satisfaction Scale: 1 (disagree) 3 (neutral) 5(agree)

Board Ends Questions

	Agreement - Mean Score					
Board Ends	District 18-24 25-34 35-49 50-59 60					60+
YC should help job seekers	4.8	4.7	4.9	4.7	4.8	4.8
YC should prepare students for transfer	4.8	4.7	4.9	4.8	4.9	4.9
YC should provide personal enrichment opportunities	4.7	4.8	4.8	4.7	4.7	4.7
YC should help to attract new businesses to County	4.1	4.3	4.2	4.1	4.1	4.1
YC should enhance residents' cultural life	4.1	4.4	4.4	3.9	4.0	4.0

Community Participation in YC Events Questions

	% Participants					Satisfaction - Mean Score				
	18-24	25-34	35-49	50-59	60+	18-24	25-34	35-49	50-59	60+
FEC*	2.4%	10.4%	5.0%	1.6%	0.8%	4.8	4.5	4.3	4.8	3.3
Dual Enrollment*	60.8%	19.1%	14.9%	20.7%	7.5%	4.4	4.5	4.3	4.5	4.3
GED*	22.7%	6.1%	5.5%	7.9%	2.3%	4.2	4.6	4.0	4.7	4.1
Credit Class	88.5%	87.8%	65.6%	60.7%	32.5%	4.4	4.4	4.2	4.6	4.6
Non-credit*	8.2%	5.2%	13.4%	22.6%	34.4%	3.4	4.8	4.0	4.5	4.5
Econ Dev Mtg.*	10.0%		43.5%	17.5%	13.3%	1.0		4.1	4.3	3.8
SBDC*	1.7%	6.1%	11.3%	9.6%	6.6%	3.6	3.9	4.2	3.9	4.5
Library	81.1%	80.5%	63.3%	62.7%	54.8%	4.4	4.6	4.5	4.6	4.7
Computer Lab	61.5%	64.3%	42.4%	29.4%	14.9%	4.4	4.6	4.3	4.5	4.7
Art Gallery	46.2%	39.1%	39.2%	47.5%	48.5%	4.3	4.6	4.7	4.5	4.7
Sports*	20.3%	10.4%	11.9%	13.6%	14.0%	4.0	4.9	4.1	4.5	4.7
Rec	31.4%	33.0%	33.1%	31.6%	20.3%	4.5	4.8	4.6	4.5	4.7
Facilities Mtg.	23.9%	43.5%	44.3%	46.6%	51.7%	4.3	4.4	4.5	4.7	4.6
Sculpture Garden	39.7%	37.4%	33.5%	35.2%	36.7%	4.7	4.4	4.7	4.7	4.8
PAC	43.8%	50.4%	51.4%	65.1%	63.0%	4.5	4.3	4.6	4.6	4.8
Verde Pavillion*	10.3%	10.4%	22.3%	17.8%	13.2%	4.7	4.1	4.4	4.6	4.6
Kids Activity*	13.0%	7.9%	11.0%	11.4%	2.9%	4.5	5.0	4.1	4.9	4.1
Art ala Cart*	6.1%	7.0%	8.1%	4.0%	6.8%	4.6	4.0	4.7	4.8	4.8
Edventures*	2.6%	0.9%	1.1%	4.0%	5.0%	3.7	5.0	5.0	4.7	4.5

Overall Agreement Question

Agreement - Mean Score						
Overall Satisfaction	District	18-24	25-34	35-49	50-59	60+
YC makes Yavapai County a better place to learn, to work, and to live	4.2	4.2	4.4	4.0	4.3	4.3

^{*}Where the unweighted sample was less than 30 survey respondents, statistical comparisons cannot be calculated, and inferences should be made with extreme caution.

Community Survey Responses by Length of Residence

Highlighted scores for a question are statistically lower (p <.05) from the other bolded scores in the same row.

Agreement/Satisfaction Scale: 1 (disagree) 3 (neutral) 5(agree)

Board Ends Questions

	Agreement - Mean Score					
Board Ends	District	5 Years or Less	6-10 Years	11-20 Years	Over 20 Years	
YC should help job seekers	4.8	4.7	4.8	4.9	4.8	
YC should prepare students for transfer	4.8	4.8	4.8	4.9	4.8	
YC should provide personal enrichment opportunities	4.7	4.8	4.7	4.7	4.6	
YC should help to attract new businesses to County	4.1	4.1	4.1	4.2	4.0	
YC should enhance residents' cultural life	4.1	4.1	4.1	4.2	4.0	

Community Participation in YC Events Questions

Community Participation in YC Events Questions								
YC Activ. Length Residence		% Parti	cipants			Satisfaction -	Mean Score	
	5 Years or Less	6-10 Years	11-20 Years	Over 20 Years	5 Years or Less	6-10 Years	11-20 Years	Over 20 Years
FEC*	0.8%	3.5%	3.7%	2.6%	5.0	3.4	4.4	4.9
Dual Enrollment*	10.5%	10.5%	24.1%	21.8%	4.3	3.9	4.6	4.5
GED*	7.2%	4.1%	7.8%	5.3%	4.0	4.5	4.4	4.4
Credit Class	48.4%	48.2%	60.9%	56.3%	4.5	4.3	4.4	4.6
Non-credit	20.8%	23.7%	27.2%	21.1%	4.3	4.6	4.5	4.4
Econ Dev Mtg.*	13.2%	6.4%	24.1%	15.3%	3.2	3.7	4.1	4.0
SBDC*	5.6%	8.2%	7.9%	7.1%	4.3	3.8	4.2	4.4
Library	56.5%	60.6%	71.0%	61.9%	4.6	4.5	4.6	4.6
Computer Lab	25.4%	30.6%	35.5%	34.1%	4.4	4.7	4.5	4.5
Art Gallery	36.4%	48.5%	49.7%	47.1%	4.6	4.4	4.7	4.7
Sports*	9.3%	12.4%	14.2%	18.2%	4.3	4.4	4.6	4.5
Rec	17.9%	23.2%	28.4%	32.8%	4.6	4.8	4.6	4.6
Facilities Mtg.	40.2%	43.5%	51.3%	46.6%	4.6	4.6	4.6	4.5
Sculpture Garden	29.4%	36.8%	38.1%	39.5%	4.8	4.6	4.6	4.8
PAC	46.7%	65.4%	61.8%	60.9%	4.7	4.6	4.7	4.6
Verde Pavillion*	10.9%	14.7%	14.4%	18.5%	4.6	4.4	4.6	4.5
Kids Activity*	3.3%	5.3%	8.5%	9.8%	4.4	4.5	4.5	4.6
Art ala Cart*	6.1%	7.4%	6.9%	6.0%	4.8	4.1	4.9	4.7
Edventures*	5.3%	3.7%	1.6%	3.6%	4.5	4.3	3.9	4.7

$Overall\ Agreement\ Question$

Agreement - Mean Score					
Overall Satisfaction	District	5 Years or Less	6-10 Years	11-20 Years	Over 20 Years
YC makes Yavapai County a better place to learn, to	4.2	4.2	4.1	4.2	4.2
work, and to live	4.2	4.3	4.1	4.3	4.2

^{*}Where the unweighted sample was less than 30 survey respondents, statistical comparisons cannot be calculated, and inferences should be made with extreme caution.

Appendix C - Survey Comments Themes

DGB 2017 Survey What Can YC Do to Improve? East County Themes (n = 154)

(Items with 5 or more proponents)

Category

Courses (46)

- Availability: The Sedona campus deserves more than cooking, OLLI, and voice
- Full range of courses on Verde Campus
- More Verde classes and enrichment for the community
- Vocational classes and opportunities in Verde Valley
- Job training for less academically inclined students. Prepare for workforce jobs
- Remote learning opportunities in Camp Verde, SBDC counseling in Camp Verde, help with marketing services in Camp Verde
- Stop moving classes to Prescott
- STEM educational opportunities in the Verde Valley are virtually nonexistent

Community (24)

- Want more services academic and cultural in Verde Valley
- Connecting with the individual communities the college serves through outreach and community involvement activities, both on and off campus
- Entire administration is on the Prescott side. This campus no longer meets the needs of everyone throughout the valley.

Financial (24)

- Prevailing theme is Verde residents want the tax dollars to remain in the Verde Valley.
 Provide services in proportion to taxes received.
- Want the same resources as Prescott

General (8)

• All of the comments in this category were positive and respondents felt satisfied with Yavapai College overall.

DGB 2017 Survey

What Can YC Do to Improve? West County Themes (n = 304)

(Items with 5 or more proponents)

Category

Courses (61)

- Offerings Start a physician assistant program; need greater choice of classes to take at satellite campuses; need to offer culinary program in Prescott; more quality educational venues on campus for community & students (lectures & forums)
- Scheduling some classes have few offerings except online; need more night courses for working people to have opportunity to attend
- Foreign Language need more foreign language courses

Student Success (23)

- Course Scheduling and sequencing
- More social events on weekends
- Shorter path through developmental math classes
- Outreach and mentoring events
- Refine the education process so it flows better
- More certificates and degrees that are applicable to area industries

Community (36)

- Yoga in Prescott Valley, social activities for singles, concerts, art exhibits
- YC should provide a hefty discount to elder members (60+) hen taking a class and not asking for credit
- More community awareness of our Prescott National forest, our Creeks and trails.
- PAC activities schedule more diverse performances
- Linking together economic development and education to new better paying jobs for the county
- Help the SBDE Center help entrepreneurs with more services
- Continue to interact and be visible in the community
- Be more welcoming place for the community at large and better support the partnerships YC already has with local nonprofits and businesses.

Financial (33)

- Generate more support for students who need scholarship funding to complete their degree or certificate programs
- Decrease taxes
- Better describe the budget process and especially the taxing abilities to the property owners in YC
- Establish priorities and concentrate on what is highest and cut back on the lowest
- Discontinue the athletic programs and redirect financial resources to student programs
- Make classes cheaper
- Tuition getting too expensive. Too many prerequisites thrown in from of desirable classes.

General (23)

• All of the comments in this category were positive and respondents felt satisfied with Yavapai College overall.

Appendix D – Methodology and Statistical Analysis

METHODS

The survey questions developed were a collaborative effort between the Office of Institutional Effectiveness and Research and Hanover Research, a for-profit research firm with a higher education practice. In December 2013, the DGB approved the survey instrument.

The survey used a self-selected sample to give all adult county residents the opportunity to share their feedback with the Board. Because the sample is based on those who self-selected to participate rather than a random sample, no estimates of sampling error can be calculated.

The survey was conducted in July and August of 2017. Survey participation was promoted throughout the district via social media, radio, Pandora, print and electronic newspaper ads, as well as the Yavapai College website. In addition, every household (100,000) in Yavapai County received a postcard asking for their input by participating in the survey. Nearly 1,200 county residents replied to the survey.

1,144 surveys were submitted. Not all survey respondents answered every question, so individual variables may have totals less than the total count of surveys submitted. Descriptive analysis of the raw data indicated that survey responses were not representative of the county's population distribution by geographic region, gender, and age group. To correct for this bias, and allow for generalizations beyond the sample, a statistical weight was applied to the analysis included in this report. The data have been weighted to reflect the demographic composition of the county.

A three factor fixed weight based on region, gender, and age group was applied using IBMs SPSS statistical software, SPSS version 24. The weight assigns an adjustment weight to each case. Under-represented groups receive a weight larger than one, and those in over-represented groups get a weight smaller than one. The weighting factor is calculated creating a new multiple factor variable and dividing the population proportion by the raw sample proportion.

Population Proportion / Sample Proportion = Weight Adjustment

Table 1 below shows the raw data, Yavapai County adult population figures, and the weighted data for geographic region, gender, and age group.

STATISTICAL ANALYSIS

One-way analysis of variance (ANOVA) was used to identify statistical differences for the questions with 30 or more respondents per response category.

Table 1

2017 Community Survey and Yavapai County Demographics (Age 15 and Older)

			Yavapai County		Weighted Survey	
Geographic Region	Raw Survey Data %	N	Population %	N	Data %	N
West	71%	774	65%	126,695	65%	740
East	27%	294	31%	61,445	32%	359
Balance	3%	27	4%	7,601	4%	42
Gender						
Male	35%	395	49%	95,003	48%	553
Female	63%	722	51%	100,739	52%	589
Age Groups						
15-24 years	10%	111	11%	21,568	11%	126
25-34 years	8%	93	11%	20,680	10%	118
35-49 years	15%	171	16%	31,042	16%	181
50-59 years	22%	249	16%	31,527	16%	184
60+ years	44%	492	46%	90,925	47%	531
Total	100%	1,144	100%	195,742	100%	1,141

Note: Population data from Economic Modeling Systems International, 2017.

Appendix E - Survey Instrument						



PAPER SURVEY: Yavapai College - Community Ends Survey - 2017

Introduction

Please tell us about yourself:

We need your input! The Yavapai College District Governing Board is responsible for governing on behalf of and is responsible to the taxpayers of Yavapai County. Please give thoughtful responses which best express your views and experience with Yavapai College.

Please tell us the extent to which you agree with the following statements:
1. Yavapai College should help job seekers acquire the qualifications, skills and knowledge needed to obtain a job or to progress in their career.
Disagree Somewhat disagree Neutral Somewhat Agree Agree
2. In addition to awarding certificates and degrees, Yavapai College should prepare students to be successful at their next school should the students decide to pursue additional academic credentials.
Disagree Somewhat disagree Neutral Somewhat Agree Agree
3. Yavapai College should provide affordable access to a variety of high-quality learning opportunities to people of all ages for personal enrichment.
Disagree Somewhat disagree Neutral Somewhat Agree Agree
4. Yavapai College should use its educational resources to help attract new business to Yavapai County.
Disagree Somewhat disagree Neutral Somewhat Agree Agree
5. Yavapai College should enhance residents' access to a vibrant social and cultural life.
Disagree Somewhat disagree Neutral Somewhat Agree Agree

6. Gender:		
Male		
Female		
7. Your age category:		
18-24 years		
25-34 years		
35-49 years		
50-59 years		
60+ years		
8. I have lived in Yavapai County for	or:	
5 years or less 6-10 years	11-20 years Over 20 years	
9. Residency: Please indicate the z	zip code of your current residence.	
85324	86320	86334
85332	86321	86335
85362	86322	86336
86301	86323	86337
86302	86324	86338
86303	86325	86340
86304	86326	86341
86305	86327	86342
86312	86329	86343
86313	86331	86351
86314	86332	Other- Please specify below
86315	86333	
Other zip code		

PLEASE CONTINUE ON THE FOLLOWING PAGE ----->



PAPER SURVEY: Yavapai College - Community Ends Survey - 2017

10. In the past 3 years, I, or one of my family members, have participated in one of the following YC programs, services, or activities:

	Yes	No
Attended Pre-school at the Family Enrichment Center		
Earned college credit while in high school		
Earned a general equivalency diploma (GED)		
Took a class for credit		
Took a non-credit class through the Osher Lifelong Learning Institute (OLLI) and/or Community Education		
Participated in an economic development meeting where a YC employee was present		
Utilized the Small Business Development Center services		
Visited a YC Library		
Used a YC Computer lab		
Viewed an exhibit at a YC Art Gallery		
Attended a YC athletic event (soccer, volleyball, softball, baseball)		
Used exercise/ recreation facilities (weight room, pool, tennis court, nature trail)		
Attended a meeting at one of YC's facilities		
Visited the Sculpture Garden on the Prescott Campus		
Attended Performing Arts Center event (graduation, live entertainment, satellite event, movie, or TV)		
Attended Verde Valley event at the Mabery Pavilion or Community Room		
Participated in a children's event (Thumb Butte Speech Festival, 6th grade math contest, School Matinee Series, College for Kids, robotics camp, athletic camp, etc.)		
Attended Art a la Carte or Literary Southwest lecture		
Traveled with an Edventures Trip		

11. For "yes" responses to the previous question, please explain your level of satisfaction with any of the activities listed above which you have participated in the past 3 years.
12. Yavapai College is making Yavapai County a better place to learn, to work, and to live.
Disagree Somewhat disagree Neutral Somewhat agree Agree
Comments
13. Other associations with Yavapai College (please explain below)
14. In addition to Education, Economic Development, and Cultural Activities, please tell us if there are any
other goals the college should be pursuing:
45. Places tell us if there is on this a us sould do better
15. Please tell us if there is anything we could do better.

Thank you for participating in this important survey. Please return in the enclosed postage paid envelope.

Yavapai College Office of Institutional Effectiveness & Research 1100 E. Sheldon Street Prescott, AZ 86301 928/717-7713

via email each month.	
Name:	
Email address:	
Telephone Number:	

16. Please provide your contact information if you would like to receive the Yavapai College E-Newsletter